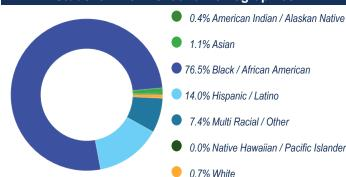


# JAMES R. **LUDLOW SCHOOL**

#### 2021-22 SCHOOL PROGRESS REPORT ON **EDUCATION AND EQUITY**

School Code | 5340 Sector | District Network | Network 3 Principal Name | Mr Khary Moody Address | 550 W Master St Phone | 215-400-7430 Website | ludlow.philasd.org/ Report Type | K-8 School Grades in Report | K-8 Admissions Category | Neighborhood Turnaround Model | N/A Receives HS Report | No Oct 1 Enrollment | 272

#### **Student Enrollment and Demographics**



309

Total Number of Students Served for 10+ Davs Over the Year

3.3%

% English Learners

35.7%

% Students with IEPs

86.8%

% Economically Disadvantaged

#### **Student Attendance**

23.6%

% Students Attending at Least 95% of Instructional Days

47.3%

% Students Attending at Least 90% of Instructional Days

## Level 5

**Score Level** 

### **Performance**

At or Above Target in 0 out of 7 Eligible Metrics 0.0 %

### **Improvement**

Insufficient Data for Score

#### **Goal Performance (All Students)**

**GOAL 1 | PSSA ELA % of Students Proficient** or Advanced (Grades 3-8)

Score: 27.6 %

-14.9 pts from 2021-2022 target

**NOT MEETING** 

no data prior year

**GOAL 2 | PSSA ELA % of Students Proficient** or Advanced (Grade 3)

### **Insufficient Sample**

GOAL 3 | PSSA Math % of Students Proficient or Advanced (Grades 3-8)

Score: 11.3 %

-17.4 pts from 2021-2022 target

**NOT MEETING** 

no data prior year

Meeting Target

Not Meeting Target

### American Indian / Alaskan Native

Insufficient Data for Score

**Performance** 

Insufficient Data for Score

**Improvement** 

Level

**Asian** 

Insufficient Data for Score

Insufficient Data for Score

#### Black / African American

**Insufficient Data** for Score

**Insufficient Data** for Score

#### **Hispanic / Latino**

**Insufficient Data** for Score

**Insufficient Data** for Score

#### Multi Racial / Other

**Insufficient Data** for Score

**Insufficient Data** for Score

#### Native Hawaiian / Pacific Islander

**Insufficient Data** for Score

**Insufficient Data** for Score

#### White

**Insufficient Data** for Score

**Insufficient Data** for Score

#### **English Learners**

**Insufficient Data** for Score

**Insufficient Data** for Score

#### Students with IEPs

**Insufficient Data** for Score

**Insufficient Data** for Score

#### **Economically Disadvantaged**

**Insufficient Data** for Score

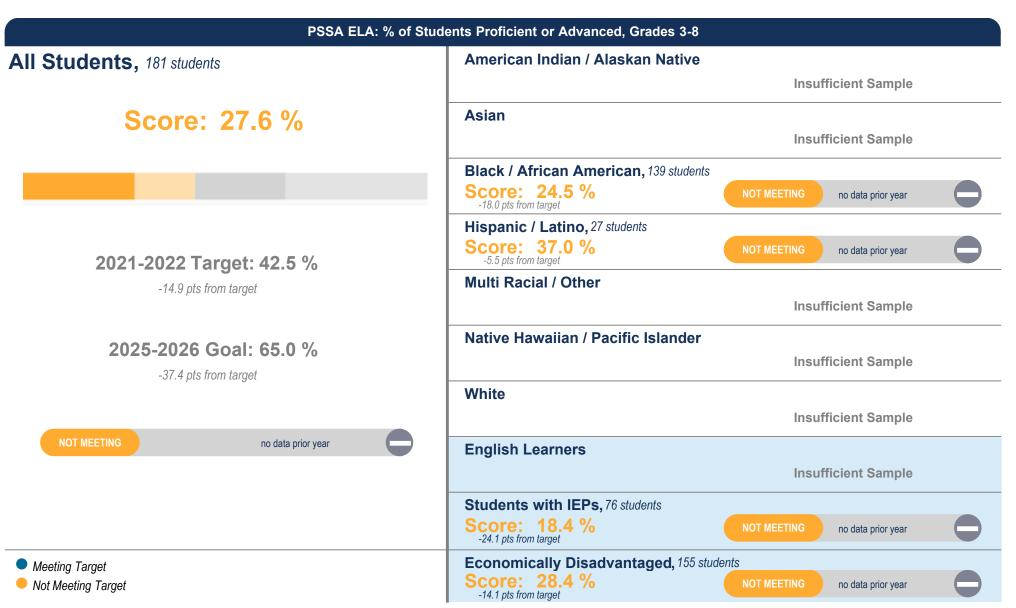
**Insufficient Data** for Score

## Reading/ELA: Every Student Reads On or Above Grade Level

**Goal 1 - Reading Grades 3-8** 

School Code | 5340 School Name | James R. Ludlow School

**Goal 1:** The percentage of students in grades 3-8 who are proficient on the state ELA assessment will grow from 35.7% in August 2019 to 65.0% by August 2026



# Reading/ELA: Every Student Reads On or Above Grade Level

**Goal 2 - Reading Grade 3** 

School Code | 5340 School Name | James R. Ludlow School

**Goal 2:** The percentage of 3rd grade students who are proficient on the state ELA assessment will grow from 32.5% in August 2019 to 62.0% by August 2026

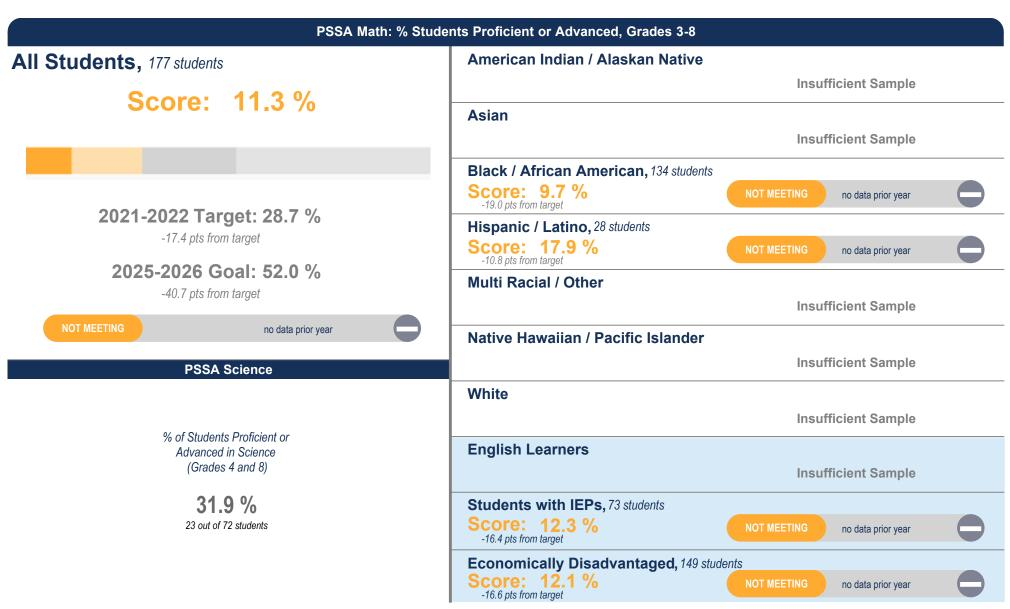
PSSA ELA: % of Students Proficient or Advanced, Grade 3						
All Students	American Indian / Alaskan Native					
	Insufficient Sample					
	Asian					
Insufficient Sample	Insufficient Sample					
	Black / African American					
	Insufficient Sample					
	Hispanic / Latino					
	Insufficient Sample					
	Multi Racial / Other					
	Insufficient Sample					
	Native Hawaiian / Pacific Islander					
	Insufficient Sample					
	White					
	Insufficient Sample					
	English Learners					
	Insufficient Sample					
	Students with IEPs					
	Insufficient Sample					
Meeting Target	Economically Disadvantaged					
Not Meeting Target  Not Meeting Target	Insufficient Sample					

## Math & Science: Every Student Performs On or Above Grade Level

Goal 3 - Math Grades 3-8

School Code | 5340 School Name | James R. Ludlow School

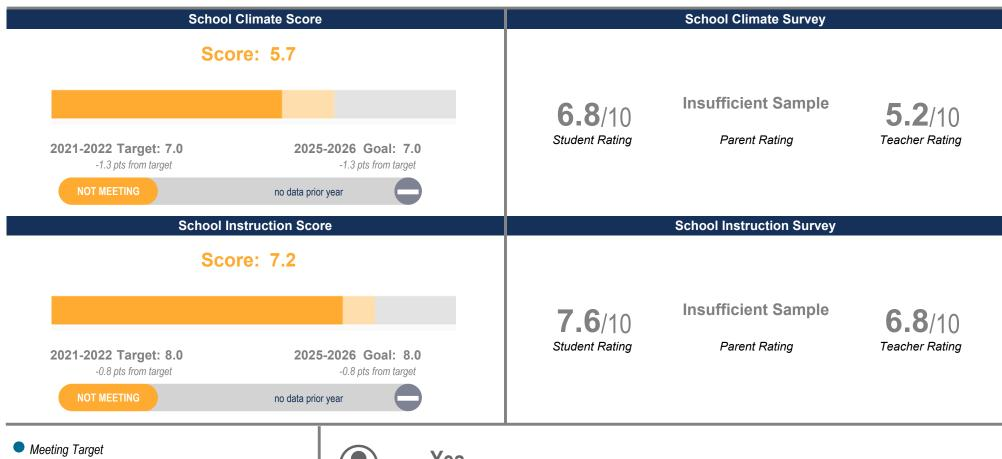
**Goal 3:** The percentage of students in grades 3-8 who are proficient on the state Math assessment will grow from 21.6% in August 2019 to 52.0% by August 2026



**Guardrail 1 - Welcoming and Supportive Schools** 

School Code | 5340 School Name | James R. Ludlow School

**Guardrail 1:** Every school will be a safe, welcoming and healthy place where our students, staff and community want to be and learn each day. This means that our schools will be: 1) environmentally safe and clean; and 2) spaces with inclusive climates that provide students with access to robust social, emotional, and mental health supports.



Not Meeting Target



Yes

School Has at Least 2 Behavioral/Mental Health Support FTEs per 500 Students

**Guardrail 1 - Welcoming and Supportive Schools** 

School Code | 5340 School Name | James R. Ludlow School

**Guardrail 1:** Every school will be a safe, welcoming and healthy place where our students, staff and community want to be and learn each day. This means that our schools will be: 1) environmentally safe and clean; and 2) spaces with inclusive climates that provide students with access to robust social, emotional, and mental health supports.

% of Students Attending at L	east 95% of Instructional Days	% of Students Atte	% of Students Attending		
tudents: 309 Students		Greater Than 95% of Instructional Days	23.6 %		
Score: 23.6 %		90-95% of Instructional Days	23.6 %		
		85-90% of Instructional Days	12.9 %		
<b>2021-2022 Target: 52.9 %</b> -29.3 pts from target	<b>2025-2026 Goal: 60.0 %</b> -36.4 pts from target	80-85% of Instructional Days	10.4 %		
NOT MEETING	no data prior year	Less than 80% of Instructional Days	29.5 %		
% of Students Attending at L	east 90% of Instructional Days	Additional Metrics			
score: 47.3 %		48.3% % of Teachers Attending at Least 95% of Work Days (Cumulative)	<b>85.7%</b> Teacher Annual Retention		
2021-2022 Target: 82.3 % -35.0 pts from target	2025-2026 Goal: 94.0 % -46.7 pts from target	90.0% % of Teachers Receiving a Proficient MMS Rating	10.0% % of Teachers Receiving a Distinguished MMS Rating		



Not Meeting Target

Guardrail 2 - Enriching and Well-rounded School Experiences

Guardrail 3 - Partnering with Parents / Family Members

School Code | 5340 School Name | James R. Ludlow School

**Guardrail 2:** Every student will have a well-rounded education with co-curricular opportunities, including arts and athletics, integrated into the school experience.

**Guardrail 3:** Every parent and guardian will be welcomed and encouraged to be partners in their child's school community.

% of Students Participating in Visual / Performing Arts **School Relationship Score** % of Students Participating in Visual / Performing Arts **Insufficient Sample** 98.7 % 235 out of 238 students **Additional Metrics** Yes School Has a SAC/Parent Advisory Group No School Has a SAC/Parent Advisory Group That Meets Regularly Meeting Target Number of SAC/Parent Advisory Group Not Meeting Target Meetings

**Guardrail 4 - Addressing Racist Practices** 

School Code | 5340 School Name | James R. Ludlow School

Guardrail 4: Our students' potential will not be limited by practices that perpetuate systemic racism and hinder student achievement.

Suspension Disproportionality			% of Students Receiving Zero Out-of-School Suspensions			
	% of Enrollment (Total Enrollment)		% of Suspensions Given to Each Subgroup	All Students: 309 Students		
All Students		(272)				
American Indian / Alaskan Native	0.4 %	(1)	0.0 %	91.9 %		
Asian	1.1 %	(3)	0.0 %			
Black / African American	76.5 %	(208)	87.8 %	<b>2021-2022 Target</b> -3.1 pts from targ		025-2026 Goal: 95.0 % -3.1 pts from target
Hispanic / Latino	14.0 %	(38)	7.3 %	NOT MEETING	n	no data prior year
Multi Racial / Other	7.4 %	(20)	4.9 %		"	io data prior year
Native Hawaiian / Pacific Islander	0.0 %	(0)	0.0 %	% of Students Qu	alified to Attend Crit	teria-Based High Schools
White	0.7 %	(2)	0.0 %	All Students	Black / African America	Hispanic / an Latino
English Learners	3.3 %	(9)	0.0 %	56.1 %	57.6 %	Insufficient Sample
Students with IEPs	35.7 %	(97)	82.9 %			
Economically Disadvantaged	86.8 %	(236)	87.8 %	<ul><li>Meeting Target</li><li>Not Meeting Target</li></ul>		